G-Type Meter (1P2W)

NJ G-type meter for low voltage

This 1P2W meter series can provide with the easy way to directly access solutions for the residential & commercial AMI applications

Key Benefits

- → Time-of-Use Metering
- kWh, kvarh and kVAh Metering
- → Measurement Profiling
- → RS-485 Daisy-Chain Port
- DLMS Protocol
- → Power Quality Monitoring



→ Easy to Direct Access

With the adoption of IEC 62056 and DLMS, this meter provides the easy way to directly access to the metering data for AMR and AMI applications

→ Time-of-Use Meter

Adopting an integrated solution, the meter provides an optimal TOU metering alternatives for medium load customers of residential & commercial applications:

- Up to 4-tariff metering
- Up to 4-self reads: energy, demand & PF
- Support TOU pending program

→ Various & Versatile Measurement

With four-quadrant, vector-summed, & bi-directional metering and measurement capabilities, the meter can measure and record an accumulated & interval energy consumption of active, reactive and apparent power:

- Up to 8-metering recording channels
- User-defined kW(h), kvar(h), kVA(h)
- Max. demand Cum. demand with time stamp
- User-define PF calculation

→ Load Profile Capacity

For the interval metering, the meter measures and records the user-defined interval data into the non-volatile memory:

- Up to 8-channel for interval data metering
- Up to 6,240-records for 4-channel/15-minutes
- Status event of interval data
- : power fail, DR, program update, TOU update, abnormal wiring, & tariff of interval data

→ Communications

With RS-485 communication port, the meter can be read and programmed locally and remotely up to 38,400-bps. For the detachable modem, the meter supplies an operating power for modem like PLC and RF:

- IEC 62056 DLMS protocol
- DC 12V, 2.5VA

→ Instrumentation & PO

With the meter software, the technicians can test and verify the installation and operation of the meter:

- Per-phase measurement : power, voltage, ampere, and phase angle

The meter provides with the PQ monitoring capabilities:

- Voltage-THD, Sag & Swell

Self Diagnosis

To ensure the reliable meter operation, the meter detects and indicates the faulty conditions:

- Under voltage, reverse flow, memory & battery error To avoid the tampering & theft operation, the meter detects and indicates the faulty conditions:
- Magnetic force, abnormal temperature, and cover-open

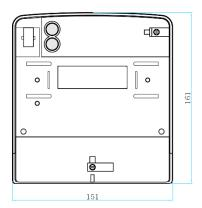
→ External Output

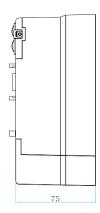
The meter provides an external output which is an open-collector type and is programmable by user:

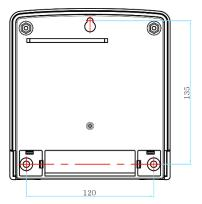
- Time Switch, remote load control, current limiting

For Residential & Commercial Customers in the Smart Grid Market, the NJ G-Type meter Series are waiting for your best choice...

Dimensions:







Specifications and Technical Data:

Voltage 220V (Dynamic operating range = 100~264V)

10(100)A, 2.5(5)A Current

50/60 Hz (\pm 5% tolerances) Frequency

Temperature -25°C to +55 °C (operating range) → Humidity 0 to 100% (non-condensing)

Power consumption Less than 2W

With full load and light load $\pm 1.0\%$ for kWh → Accuracy

> With full load and light load $\pm 2.0\%$ for kvarh With full load and light load $\pm 2.0\%$ for kVAh

Starting current Conforms to the IEC requirements (less than 0.004Ib & 0.002In)

No more than 1 pulse per measured quantity Creep

Startup delay Less than 3 seconds from power application to pulse accumulation Clock Built-in real time clock with a backup battery(3.6V/1,200mAh)

Communication Remote communication up to 38,400 baud

Standards IEC 62052-11 Electricity metering equipment (a.c.)-General requirements, tests and test conditions

-Part 11: Metering equipment

IEC 62053-21 Electricity metering equipment a.c.)-Particular requirements

-Part 21: Static meters for active energy (classes 1 and 2)

IEC 62053-23 Electricity metering equipment a.c.)-Particular requirements

-Part 23: Static meters for reactive energy)classes 2 and 3)

IEC 62056-21 Electricity metering-Data exchange for meter reading, tariff and load control

-Part 21: Direct local exchange

IEC 62056-42 Physical layer services and procedures for connection oriented asynchronous data exchange

IEC 62056-46 Data Link Layer using HDLC-protocol

IEC 62056-53 COSEM Application Layer

IEC 62056-61 OBIS Object Identification System

IEC 62056-62 Interface Objects

